



# **Model ASL**

High Accuracy Low Differential Pressure Transducer

### **Features**

- · 0.25% typical total error band
- Reduce calibration time
- High accuracy: ±0.07% FS
- · End point method linearity
- High overpressure capability: >100X range
- · Low thermal error
- Excellent stability: <0.15% FS/YR
- Calibrate using SecureCal<sup>™</sup> calibration key
- · High line pressure capability
- Unidirectional & bidirectional models

## **Applications**

- Filter pressure
- · Leak detection systems
- Exhaust pressure
- Medical instrumentation
- · Part integrity testing
- Test stands
- · Wind tunnels
- · Industrial high accuracy

Setra's Model ASL is the highest accuracy transducer for measuring low differential pressure in the AccuSense™ product line. Its ±0.07% FS accuracy is calibrated using the "End Point Method" which improves linearity when compared to competitive transducers, which use the "Best Fit Straight Line Method" of calibration. The ASL's calibration is tamper proof by utilizing a SecureCal™ calibration key which eliminates inadvertent adjustments, while allowing authorized users to adjust the sensor's calibration coefficients for a true sensor calibration. The design of the ASL offers class leading overpressure capability and multiple pressure and electrical fittings to accommodate a wide range of applications.

# High accuracy for demanding applications

The Model ASL differential pressure transducer uses a resonant variable capacitance sensor. This sensor is linearized and thermally compensated through a computerized curve fitting algorithm that optimizes the sensor's linearity for maximum accuracy in demanding applications.

# Robust design & construction for reliable service

The Model ASL is designed and built to with stand demanding applications. The laser welded sensor construction, designed with positive and negative overpressure stops, enables the sensor to resist overpressure conditions up to 100X in all pressure ranges.

### Fast & secure calibration

The Model ASL is ideal for the Test & Measurement industry because it adheres to the stringent accuracy requirements. In order to make adjustments, the ASL utilizes the SecureCal™ calibration key, providing secure calibration. The SecureCal™ provides the ability to calibrate zero and span coefficients through a simple push button and rotary adjustment dial. The SecureCal™ also offers the option to restore factory defaults for fail-safe sensor calibration.











## Model ASL | High Accuracy Low-Differential Pressure Transducer

Environmental Data

Temperature calibrated °F (°C)

Operating temperature <sup>1</sup> °F (°C)

Higher or lower limits available (consult factory)

Storage temperature °F (°C)

**Electrical Data** 

# Specifications

#### Performance Data

Internal volumes	Positive Port 0.03 cu. in. Reference Port 0.75 cu. in.
Operable line pressure	Vacuum to 250 PSI max
Maximum volume change at FS	0.002 cu. in.
Long-term stability	<0.15% FS/Year, Typical
Response time to pressure input (From 100% to 10% of pressure range)	<10 ms for Voltage Output <50 ms for Current Output
Line pressure effect	2% FS/100 PSIG
Zero offset positive effect	<0.1%/G

Unit factory calibrated in vertical position (pressure port download)

#### **Physical Description**

Electrical terminations	6-Conductor Cable, Pigtail 6-Pin Bayonet Connector	
Dimensions	See reverse side	
Weight 13 oz.		
Moisture/splash resistance	NEMA 4X (IP65)	
Pressure fittings See ordering info		
Case materials	Stainless steel	

#### Pressure Media

Clean, dry gases compatible with 300 series stainless steel and 17-4 pH stainless steel.

#### **Approvals**

CE, RoHS

Excitation range	9 to 30VDC (5VDC & 4-20 mA output) 15 to 30VDC (10 VDC output)
Current consumption <sup>2</sup>	<23 mA
Miswiring	Reverse Excitation Protection
Warm-up, Environmental	Within ±0.02% FS after 15 min warm-up time
Signal output ranges 0 to 5 VDC, 0 to 10 VDC 4-20r	
A	A

-4 to +140 (-20 to +60)

-40 to +124 (-40 to +85)

-40 to +185 (-40 to +85)

Accuracy data	Accuracy code "A"	Accuracy code "C"
Accuracy	< ±0.07% FS RSS	≤ ±0.1% FS RSS
Non-linearity, End-point (typ.)	< ±0.03% FS	≤ ± 0.08% FS
Hysteresis (typ.)	< 0.03% FS	≤ ±0.06% FS
Non-repeatability (typ.)	< ±0.02% FS	≤ ±0.04% FS
Span setting tol.	< ±0.1% FS	< ± 0.15% FS
Zero offset tol. (typ.)	< ±0.1% FS	< ±0.20% FS
Thermal total error band (-20°C to 60°C)	< ±0.25% FS < ±0.5% FS Max.	< ±0.5% < ±1% Max.

 $<sup>^1\</sup>text{RSS}$ : Root Sum Square of endpoint linearity, Hysteresis and Non-repeatability at constant temperature.  $^2\text{Current}$  consumption:  ${\succeq}70\text{mA}$  of inrush current for approximately 5ms.

US Patent # 6,789,429

Specifications subject to change without notice.

# **Overpressure Capability**

Pressure Ranges	Burst Pressure 1	Standard Proof Pressure Option Code "00"	High Proof Pressure Option Code "01"
0 to 1" WC	175 PSI, 12 Bar	±8 PSI	±25 PSI
0 to 2.5" WC, 5 mBar	200 PSI, 15 Bar	±10 PSI, ±700 mBar	±75 PSI, ±5 Bar
0 to 5" WC, 10 mBar	300 PSI, 20 Bar	±20 PSI, ±1 Bar	±100 PSI, ±7 Bar
0 to 10" WC, 25 mBar	300 PSI, 20 Bar	±30 PSI, ±2 Bar	±150 PSI, ±10 Bar
0 to 30" WC. 1 PSI. 100 mBar	300 PSI, 20 Bar	±50 PSI, ±4 Bar	±150 PSI. ±10 Bar

'Burst Pressure: The maximum pressure that may be applied to the positive pressure port without rupturing the diaphragm or reference pressure containment. <sup>2</sup>Proof Pressure: The maximum recoverable pressure that may be applied without charging performance beyond specification: ±0.5% Zero Shift, Typical.



## Model ASL | High Accuracy Low-Differential Pressure Transducer

# Ordering information

Example part number: ASL1001WB1F2B03A00;

ASL Transducer, ±1" W.C. Pressure Range, 1/8" NPT Female Reference Port, 0 to 5 VDC Output, 3 Foot Cable, <±0.07% FS RSS Accuracy, No Options:



[1] Model ASL1 Model ASL

	[2]	0	r	[2]
	ure range 1 irectional)			re range 1 ectional)
R25WD <sup>2</sup>	0 to 0.25" WC	1	OR1WB <sup>2</sup>	±0.1" WC
0R5WD	0 to 0.5" WC	7	R25WB	±0.25" WC
001WD	0 to 1" WC	1	0R5WB	±0.5" WC
002WD	0 to 2" WC	7	001WB	±1" WC
2R5WD	0 to 2.5" WC	7	002WB	±2" WC
005WD	0 to 5" WC	7	005WB	±5" WC
010WD	0 to 10" WC	٦	015WB	±15" WC
030WD	0 to 30" WC	7	005MB	±5 mBar
040WD	0 to 40" WC	٦	010MB	±10 mBar
005MD	0 to 5 mBar	7	025MB	±25 mBar
010MD	0 to 10 mBar	7	050MB	±50 mBar
025MD	0 to 25 mBar	1	001PB	±1 PSID
050MD	0 to 50 mBar	7	002PB	±2 PSID
100MD	0 to 100 mBar	1	025LB <sup>2</sup>	±30 Pa
001PD	0 to 1 PSID	7	050LB	±60 Pa
001PD	0 to 2 PSID	1	125LB	±125 Pa
050LD <sup>2</sup>	0 to 50 Pa	7		
100LD	0 to 100 Pa	٦		
250LD	0 to 250 Pa	1		

	[3]
	Process/reference port
1F	1/8" NPT Int./ Barb
FF	1/8 NPT Int./ 1/8 NPT Int.
1M	1/8" NPT Ext./ Barb
J7	7/16-20 SAE Ext./Barb

J		[4]
ence port		Output
/ Barb	2B	0 to 5 VDC
1/8 NPT Int.	2C	0 to 10 VD0
./ Barb	11	4 to 20 mA
Ext./Barb		

		[5]		
]		Elec. termination		
	03 3 ft./1 m std. cable			
	В3	Std. 6-pin ext. bayonet connect, std. wiring		

	[6]
	Accuracy
Α	<±0.07% FS RSS
С	<±0.1% FS RSS

	[7]
	Option
00	None, standard
01	High overpressure

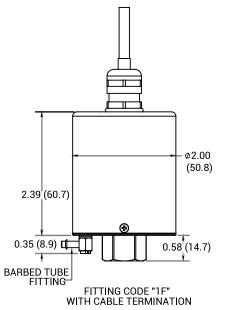
#### Accessories

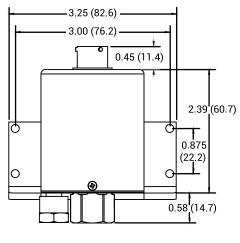
- (a) See data sheet for more information on Setra's SecureCalTM calibration key.
- (b) 6-pin bayonet connector assembly with strain relief. Order separately: Part No. 600751

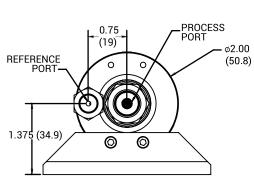




## **Dimensions**







FITTING CODE "FF" WITH BAYONET CONNECTOR "B3"

FITTING CODE "FF" WITH BAYONET CONNECTOR "B3"

inches (mm)

<sup>&</sup>lt;sup>1</sup> Other ranges and engineering units are available (e.g. Pa, kPa). <sup>2</sup> Range only available with accuracy code "C".