
Model CWS 321

Gas Cylinder Weighing Scale

0 to 60, 300 Pounds 0 to 30, 135 Kilograms





etra Systems Model CWS 321 Gas Cylinder Weighing Scale is designed to weigh gas cylinders to within 0.10% accuracy, reducing gas replacement costs and shutdown time. Its compressed pivot design results in a low profile scale, ideal for easy gas bottle placement. The multiple strain gauge element support eliminates off-center loading errors typical of single strain gauge element support scales. High resistance strain gauges, combined with an additional RFI shield, produce lower susceptibility to output noise and RFI error. The Model CWS 321 provides reliability, accuracy and maintenance-free performance.

Specifications

Performance Data

| Accuracy | 0.10% FS |
|--------------------|---------------------------------|
| Non-Repeatability | 0.05% FS |
| Hysteresis | 0.10% FS |
| Off Center Loading | 0.10% FS |
| | (One-Half Scale Load at 1 inch) |

Overload Protection

Thermal Effects
Compensated Rand

 $\begin{array}{lll} \mbox{Compensated Range $\mathfrak{F}(\mathfrak{C})$} & +14 \mbox{ to } +122 \mbox{ (-10 to $+50)$} \\ \mbox{Zero shift $\% FS/100 $\mathfrak{F}(50 $\mathfrak{C})$} & \pm 1.0\% \mbox{ ($\pm0.9 \%)} \\ \mbox{Span Shift $\% FS/100 $\mathfrak{F}(50 $\mathfrak{C})$} & \pm 1.0\% \mbox{ ($\pm0.9 \%)} \\ \mbox{Long Term Stability} & 0.5\% \mbox{ FS/1 YR} \\ \end{array}$

150% FS

Environmental Data

Temperature

Operating \P (\P) +14 to +122 (-10 to +50) Storage \P (\P) +14 to +140 (-10 to +60)

Specifications subject to change without notice.

NOTE 1:Setra quality standards are based on ANSI-Z540-1.

Physical Description

Platform Size 9.25" (23.5 cm) x 9.25" (23.5 cm)
Scale Height 0.97" (24.6 mm)

Platform Material Stainless Steel Pan
Electrical Termination 10 ft. Cable or End of Cable
Bayonet Connector.

Zero and Span Adjustments External to Case
Weight 10 lbs. (4.5 kg)

Electrical Data (Current Output)

Circuit 2-wire Output 4-20 mA* External Load 0 to 800 0hms Minimum supply voltage (VDC) = 15 + 0.02 x (Resistance of receiver plus line).

Maximum supply voltage (VDC) $= 30 + 0.02 \,\mathrm{x}$

(Resistance of receiver plus line).

*Zero and Span (Full Scale) Output factory set to within $\pm 0.15\%$ FS

A regulated power supply or a power supply with low ripple noise is recommended for best performance.

Features

- 0.1% FS Accuracy
- Low Profile for Easy Installation
- Excellent EMI/RFI Immunity
- External Zero and Span Access
- Meets **(** Conformance Standards
- **■** RoHS Compliant

When it comes to a product to rely on - choose the Model CWS 321. When it comes to a company to trust - choose Setra.

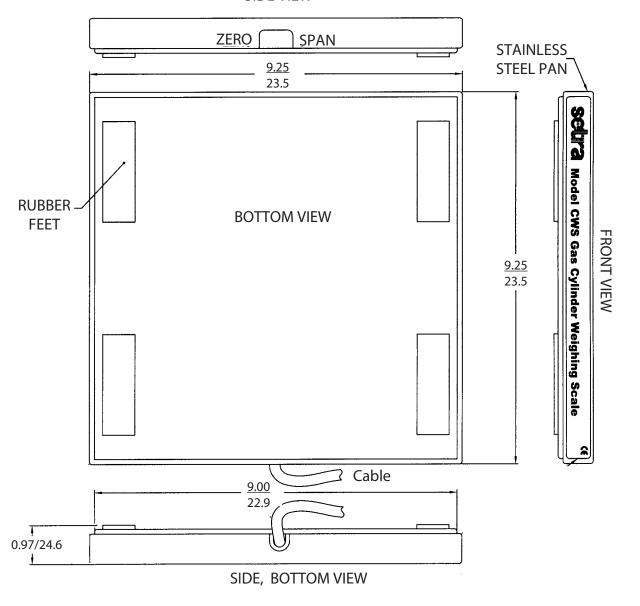




Model CWS 321



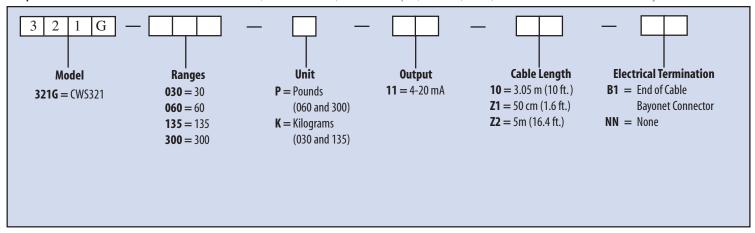




ORDERING INFORMATION

Code all blocks in table.

Example: Part No. 3211060P1110B1 for Model CWS 321,0 to 60 Pounds, 4-20 mA Output, 10 Feet (3.05m) of Cable with an End of Cable Bayonet Connector.



<u>IN.</u>

CM